BT8002B16 SPECIFICATIONS

coco acrylic freestanding bathtub

FEATURES:

- Streamlined, high profile one piece design
- Acrylic
- Freestanding type
- Tailpiece not included
- Includes polished chrome waste & slot overflow

SPECIFICATIONS: Basin Area:

To Overflow:
Water Depth:
Slope of Backrest:
Capacity:
Weight:
Hot water supply req'd:

43%" (1400mm) x 181/3" (460mm)* 621/4" (1580mm) x 291/8" (740mm)* 23/4" (70mm)* 15**%**" (390mm)* 22.5°* 58G (220L)* 811/2lbs (37kg)* Should be 70% of water capacity of tub or greater Five Year Warranty (Residential use) One Year Warranty (Commercial use) Acrylic 1251/2lbs (57kg)* (LWH) 65" x 32" x 31" (1650mm x 810mm x 790mm)*

FINISHES:

Warranty:

Material:

Shipping Weight:

Shipping Dimensions:

White Gloss Optional brushed nickel finish available for waste & slot overflow

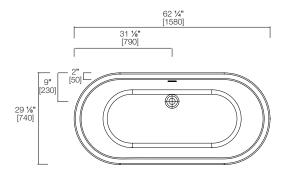
INSTALLATION NOTES:

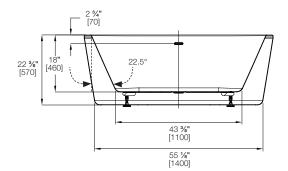
Install this product according to the installation guide. Floor support under bath must provide for a minimum of 1400 lbs (635kg). Installation will vary. Our products must be installed by certified professionals only and according to our installation guide as well as federal, provincial / state and local building codes and regulations

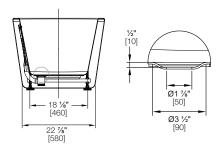
CODES / STANDARDS APPLICABLE:

- Meets or exceeds ANSI / ASME standard
- Z124.1.2 and CAN / CSA B 45 requirements
- IAPMO / UPC / cUPC











*Approximate measurements for comparison only. Note: These dimensions and specifications are subject to change without notice.



BT8002B18 SPECIFICATIONS

coco acrylic freestanding bathtub

FEATURES:

- Streamlined, high profile one piece design
- Acrylic
- Freestanding type
- Tailpiece not included
- Includes polished chrome waste & slot overflow

SPECIFICATIONS: Basin Area:

To Overflow: Water Depth: Capacity: Slope of Backrest: Weight: Hot water supply req'd: 451/4" (1150mm) x 181/3" (460mm)* 70" (1780mm) x 311/2" (800mm)* 23/4" (70mm)* 15" (380mm)* 61G (230L)* 27.5°* 97lbs (44kg)* Five Year Warranty (Residential use) One Year Warranty (Commercial use)

Warranty:

Material: Shipping Weight: Shipping Dimensions: Should be 70% of water capacity of tub or greater Acrylic 141lbs (64kg)* (LWH) 72" x 34" x 29" (1835mm x 855mm x 740mm)*

FINISHES:

White Gloss Optional brushed nickel finish available for waste & slot overflow

INSTALLATION NOTES:

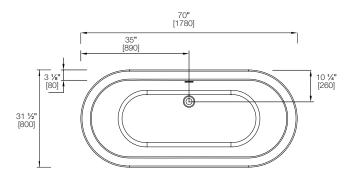
Install this product according to the installation guide.

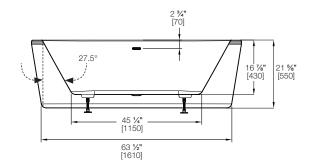
Floor support under bath must provide for a minimum of 1400 lbs (635kg). Installation will vary. Our products must be installed by certified professionals only and according to our installation guide as well as federal, provincial / state and local building codes and regulations

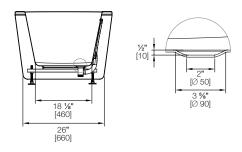
Codes / Standards Applicable:

- Meets or exceeds ANSI / ASME standard
- Z124.1.2 and CAN / CSA B 45 requirements
- IAPMO / UPC / cUPC











*Approximate measurements for comparison only. Note: These dimensions and specifications are subject to change without notice.



2013-06