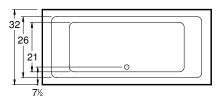
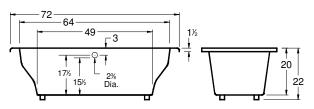


Always check the website for the most updated specifications: www.americh.com



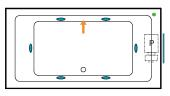




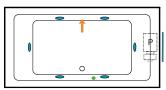
Tub pictured with optional waste & overflow.

All bathtub dimensions are $\pm 1/2$ ".

Builder Series



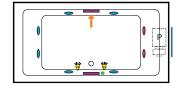
Luxury Series

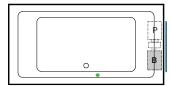


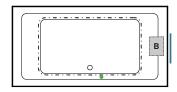
Platinum Series

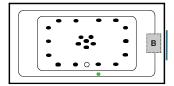
Combination

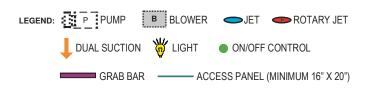
(pump and blower location only)











INSTALLATION TIPS

- Install according to Owner's Manual and local codes.
- Airbath III units may be 11/2" 21/2" higher than stated.
- Any whirlpool or Airbath[®] unit requires an access panel.
- Hot water supply should be 65-75% of tub capacity or greater. Always consult your local plumber for recommendations as installations will vary.
- Cut-out dimension: 70" x 30"

DIMENSIONS

72" x 32" x 22" (1829 x 813 x 559 mm) Whirlpool Operating Gallons = 65 (Liters = 246) Gallon to Overflow = 95 (Liters = 360)

TUB FLOOR: Non-Textured

UNDERMOUNT: Yes

- Advise Americh when ordering to ensure there are no issues with deck mounted controls.
- Always take dimensions directly from the unit.

ELECTRICAL REQUIREMENTS

Americh recommends one 20 amp ground fault circuit interrupter (GFCI) for each power supply provided with the bathtub.

OPTIONAL ACCESSORIES

- Apron
- Chromotherapy
- Grab Bars: 9" * 14" 16"
- High Density Insulation^{*}
- Inline Heater
- Jets: Additional or Rotary^{*}
- Pillows: 13" Angle* Head Support System Head and Shoulder Support System
- Quiet Pump with Built-in Heater Upgrade*
- Remote Control Upgrade (Select Series Only)
- Tile Flange Kit
- Trim Kit Upgrade^{*}
- Waste & Overflow¹
- White Tub Surround
- *Standard on Platinum Series

CODES AND COMPLIANCE

Americh products meet or exceed the following standards:

- Underwriters Laboratories (UL)
- Underwriters Laboratories Canada (cUL)
- Canadian Standards Association (CSA)
- ANSI Z124.1 ANSI A112-19.7
- ANSI A112.19.8

Contact Americh for additional approvals.