

# VC 48L - VC 48R

inch 48x22x4 mm 1219x559x102

■ interior dimensions inch 16x14x3.375 mm 406x356x86

■ weight

lb - 40 kg - 19

■ installation above counter

accessory nil

### ■ overflow

without overflow: VC 48L or VC 48R built-in overflow: VC 48L-O or VC 48R-O polished chrome or brushed nickel

#### ■ faucet hole

mono, 8" c/c or no hole

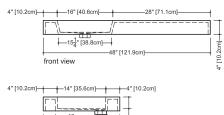
#### ■ material

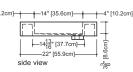
WETMAR™, glossy or mat finish

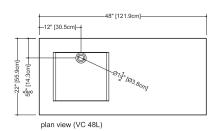
## ■ color

# ■ codes/standards applicable IAPMO-ANSI Z124.1 – IAPMO-ANSI Z124.3

CSA B 45.0 - CSA B45.4







WETSTYLE cannot be held responsible for any technical errors and reserves the right to make revisions without notice.

Approximate measurement.
The manufacturer accept ¼" (6.35mm) variance.

